EFG Hermes Holding





Group Performance Highlights

- EFG Hermes took a very prudent approach to its first quarter numbers. Preparing for unforeseen risks, the company took significant provision charges for its NBFIs portfolio that do not reflect a deterioration in the credit quality of its book. We feel that this precautionary measure in response to the proliferation of the COVID-19 virus, while on the conservative side, puts us in a stronger position for the rest of the year where uncertainties are expected to heighten and the economic outlook remains weak;
- Additionally and despite the FRA postponing its implementation to year-end after the outbreak of the COVID-19 virus, EFG Hermes decided to proceed with an early adoption of IFRS 9 (Financial Instruments) in 1Q20 financial statements to showcase the resilience of the company's financial statements during these challenging times. Consequently, the movement of seed capital/investments to FVTPL from FVTOCI, in such volatile capital market conditions, had a negative impact on the P&L;
- EFG Hermes NBFIs revenues continued to increase, adding 19% Y-o-Y in 1Q20; however, EFG Hermes Group revenues declined 24% Y-o-Y to EGP965 million in 1Q20 as the comparable quarter included exceptionally strong incentive fees of EGP236 million from the Private Equity's wind portfolio exit;
- ≡ Sell-side revenues lost 29% Y-o-Y to EGP229 million in 1Q20, mainly on lower Brokerage revenues, which declined 26% Y-o-Y to EGP213 million, largely on losses, recorded by the Fixed Income desk of EGP44 million in 1Q20; and on lower revenue reported by Egypt as the margin book contracted. Investment Banking revenues decreased 54% Y-o-Y to EGP17 million in 1Q20, on lower advisory fees;

- ≡ Buy-side revenues declined 70% Y-o-Y to EGP106 million in 1Q20, as 1Q19 included Private Equity's incentive fees from Vortex I & II exit. The division recorded revenues of EGP44 million, lower by 83% Y-o-Y; however, 1Q20 included incentive fees of EGP16 million booked by TDF II from Vezeeta's exit. Meanwhile, Asset Management revenues declined 31% Y-o-Y to EGP61 million in 1Q20, on lower management fees booked by our Regional asset manager;
- NBFIs revenues continued its upward trend, with its revenues increasing 19% Y-o-Y to EGP362 million in 1Q20. This was triggered by an increase in Tanmeyah's revenues, which rose 17% Y-o-Y to EGP296 million in 1Q20, on a larger portfolio Y-o-Y; and on valU's strong revenue growth, which skyrocketed more than six times Y-o-Y to reach EGP20 million;



Group Performance Highlights

- Capital markets & treasury revenues slipped 8% Y-o-Y to EGP268 million in 1Q20; mainly on unrealized losses developing from the move of seed capital/Investments from Investments at fair value through OCI (FVTOCI) to Investment at fair value through profit & loss (FVTPL); and despite higher interest income and capital gains;
- Group operating expenses came broadly unchanged Y-o-Y; inching up 2% Y-o-Y to EGP827 million in 1Q20, as the increase of provisions taken by the NBFIs platform was off-set by lower bonus provisions booked by the Group;
- Group net operating profit and the net profit after tax and minority interest declined 70% Y-o-Y and 76% Y-o-Y; respectively, to EGP139 million and EGP90 million, in 1Q20; on declining Investment Bank revenues and higher NBFIs provisions;;
- The NBFIs net profit after tax and minority interest reported a loss of EGP22 million in 1Q20, mainly on exceptional provisions taken by the Platform which reached EGP138 million for the quarter. It is important to once again note that, those provisions do not reflect a deterioration in the credit quality of the NBFIs book, but is rather a precautionary measure in the face of the COVID-19 virus;

E As the economic situation in Lebanon continued to worsen in 1Q20, with potential additional defaults on debt, an overvalued currency, an economy that is contracting by double digits even before the ongoing public health crisis necessitated a further assessment of the fair value of the remaining stake that we hold in Lebanese bank Credit Libanais. Accordingly, the management took a decision, to write-down 100% of the remaining investment during the quarter.

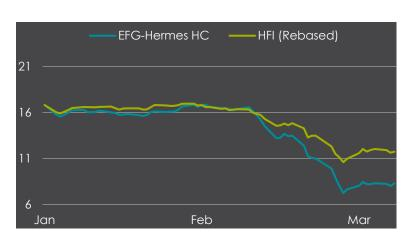
Share Information

Stock Performance 1Q20

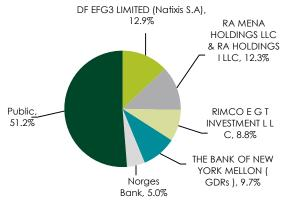


Stock Price Performance

EFGHERMES



Shareholders structure



*Shareholders structure as of 31st March, 2020

Analyst Recommendations Analysis

Institution	Recommendation	Target Price	Date
Arqaam	Buy	18.9	April-20
CI Capital	Overweight	25.2	Dec-19
HSBC	Buy	31.6	Nov-19
Beltone	Buy	23.6	Nov-19
НС	Overweight	24.3	Nov-19
Sigma Capital	Buy	23.3	Nov-19
Pharos	overweight	23.5	Aug-19
Rencap	Buy	23.0	Aug-19

Consensus Recommendation

Buy	8	100%	
Hold	0	0%	
Sell	0	0%	
Average Target Price	E	GP 24.17	
Spread*	EG	P 15.88	
Potential Ups	ide	192%	

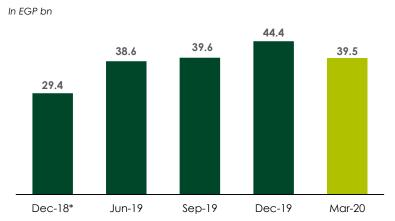
^{*} Based on 31st March, 2020 closing price

Price Spread



Balance Sheet

Total Assets, down 11% Y-o-Y



^{*} Dec 18 is restated due to changes in accounting standards (IFRS 16)

Total Equity/Market capitalization



EFGHERMES

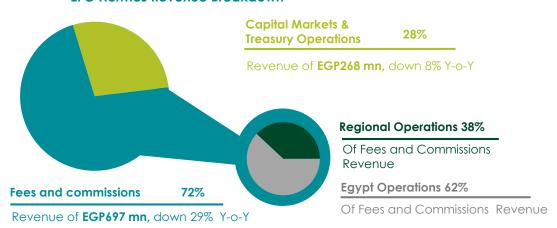
EFG Hermes Balance Sheet as at 31st of March 2020

Assets - Liabilities	In EGP million
Cash and Cash Equivalents	9,120
Microfinance Receivables "Tanmeyah"	1,936
Finance Lease Receivables	3,353
Investment in Associates	65
Merchant Banking Loans	11
Asset Management Seed Capital	1,332
Private Equity Seed Capital	569
Fixed Assets and Real Estate	829
Clients Investments at FVTPL (Structured Products)	2,141
Payables to Clients at FVTPL (Structured Products)	(2,141)
(Receivables - Payables)	536
(Other Assets - Other Liabilities)	(1,586)
Goodwill and Other Intangible Assets	995
Trading and AFS Investments	528
SODIC	48
Short Term Bonds	(400)
Short & Long term Loans	(4,295)
Minority	(339)
Total Total	12,701

First Quarter Results Review – 1Q2020

Group Financial Highlights – 1Q2020

EFG Hermes Revenue Breakdown



EFG Hermes Operating Revenue, down 24% Y-o-Y

In EGP mn

Included exceptional revenues of EGP236 mn from Private Equity wind portfolio exit

965

1Q19

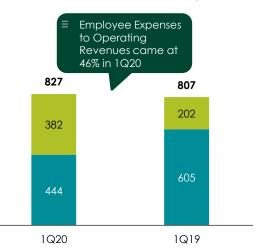
1Q20

EFG Hermes Operating Expenses,

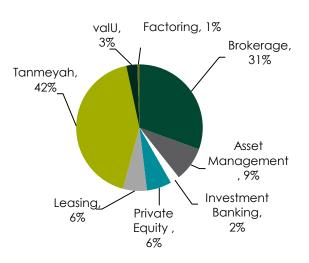
up 2% Y-o-Y

In EGP mn

■ Employees Expense ■ Other Operating Expenses



Fees and Commissions Revenue Breakdown

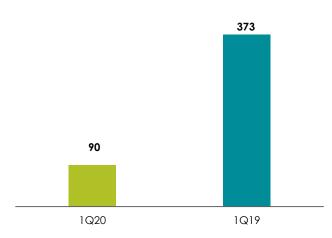


EFG Hermes Net Profit After Tax and Minority Interest,

down 76% Y-o-Y

In EGP mn

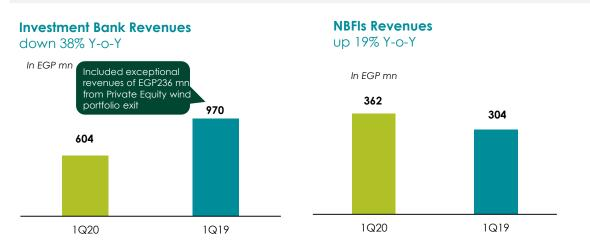
EFGHERMES



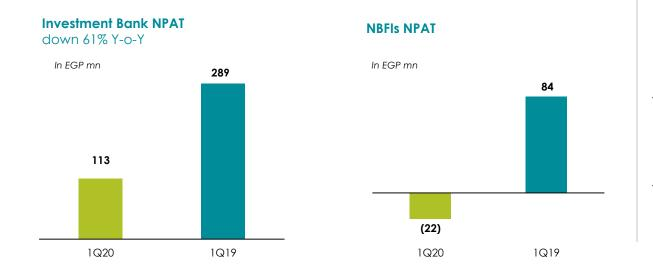
EFGHERMES

Platforms Financial Highlights – 1Q2020

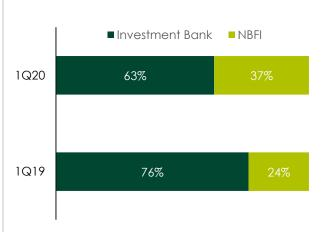
EFG Hermes Revenue Breakdown by Platform



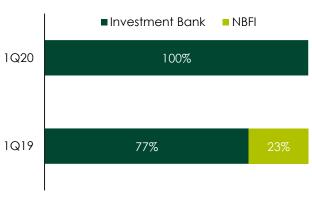
EFG Hermes NPAT Breakdown by Platform



Revenues Contribution by Platform



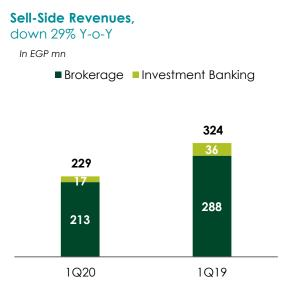
NPAT Contribution by Platform

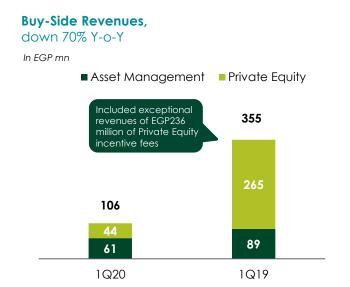


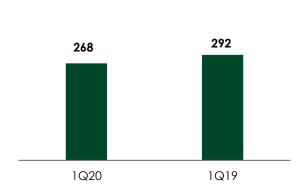


Investment Bank Highlights – 1Q2020

Investment Bank Revenue Breakdown by Platform





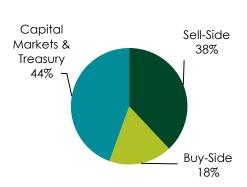


Capital Markets Revenues,

down 8% Y-o-Y

In EGP mn

Revenues Contribution by Platform









Investment Bank Revenue breakdown



Revenues of EGP17 Revenues of **EGP61** mn, down 54% Y-o-Y





Revenues of **EGP44 mn**, down 83% Y-o-Y



Capital Markets& **Treasury Operations**

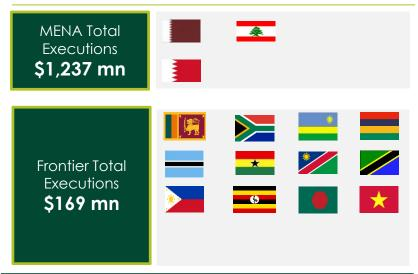
Revenues of EGP268 mn, down 8% Y-o-Y

Brokerage Overview –1Q2020

Direct Presence



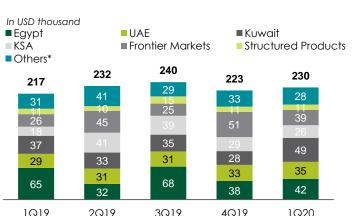
Indirect Presence



Structured Products

EFGHERMES

Average Daily Commissions



Fees Contribution by Market/Product

Rank

2

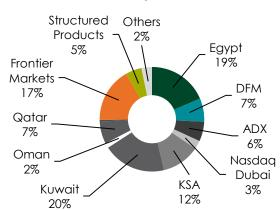
Rank

Rank

Rank

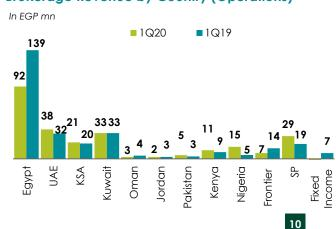
N/A

1



*Based on 1Q20 figures

Brokerage Revenue by Country (Operations)



IB and PE Overview – 1Q2020

Investment Banking

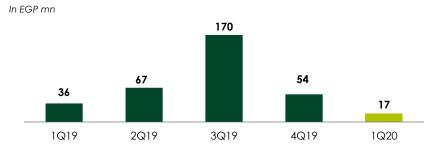






- ≡ EFG Hermes Investment Banking division successfully advised on the acquisition of a 43% stake in smart card provider Masria Digital Payments by AfricInvest;
- The division also successfully advised Pakistan's United Bank Limited (UBL) on the sale of the assets and liabilities of its Tanzanian subsidiary, UBL Tanzania (UBLT) to Exim Bank Tanzania Limited.
- The department continued leading MENA ECM league tables successfully acting as joint book runner on the USD700 million IPO of Saudi-based healthcare company Dr. Sulaiman Al Habib Group in March 2020 on Tadawul.

Investment Banking Revenue

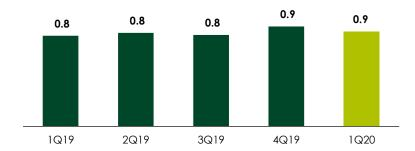




Private Equity

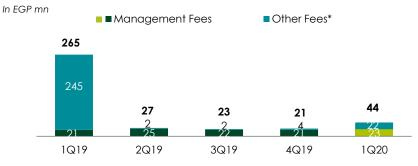
Private Equity AUMs Evolution

In USD bn



- Vortex Solar's EBITDA reached c.GBP5 million in 1Q20, overachieving its budget;
- The education platform closed down all schools on the 15th of March and fully migrated all curricula to a GEMS proprietary e-learning hub to promote virtual learning. A wide range of additional measures have been taken to ensure business continuity, sanitation & hygiene among staff;
- ≡ Following the successful acquisition of 80% of United Pharma, the Healthcare Fund has successfully commenced operations in 1Q20 in line with post investment plan;
- The Technology Development Fund completed the exit of Vezeeta in 1Q20. Vezeeta is a digital healthcare booking platform and practice management software in MENA;

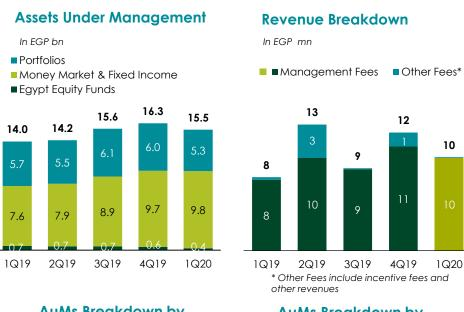
Private Equity Revenue



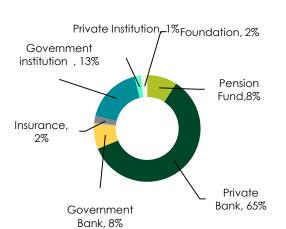
^{*} Other Fees includes incentive fees, upfront fees and other revenues

Asset Management Overview – 1Q2020


Egypt Asset Management



AuMs Breakdown by Investor Type

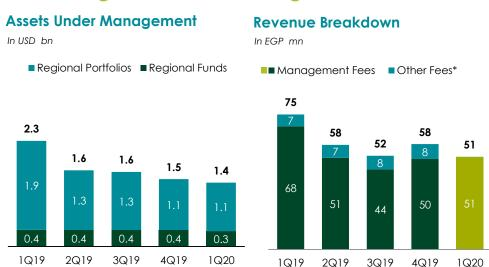


AuMs Breakdown by Region

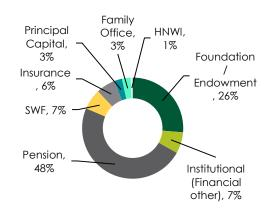


EFGHERMES

Regional Asset Management "FIM"

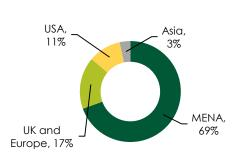


AuMs Breakdown by Investor Type



AuMs Breakdown by Region

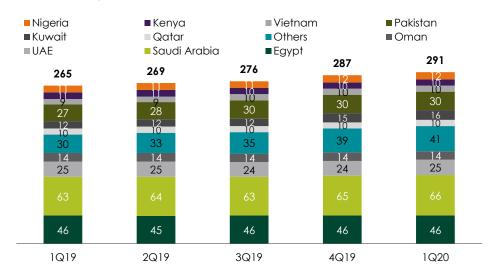
* Other Fees include incentive fees and other revenues



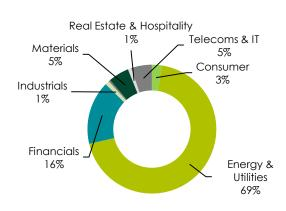
Research Overview - 1Q2020

Research Coverage Universe

Number of Companies



Research coverage by Sector



- In 1Q20, the team initiated coverage of the world's largest company, Saudi Aramco, after its successful IPO.
- Furthermore, the team initiated coverage of three companies, two telcos (Vodacom Tanzania, STC Kuwait) and Dana Gas in the UAE.



Awards/Rankings



















NBFIs Overview

EFGHERMES

NBFIs Financial Highlights – 1Q2020

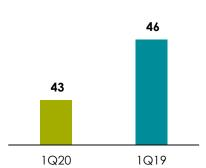
NBFIs Revenue Breakdown by Platform

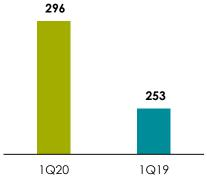


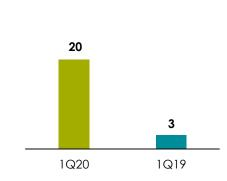


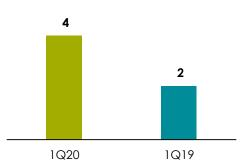






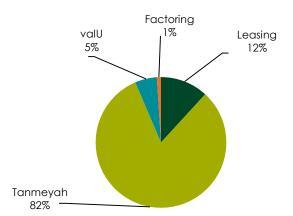




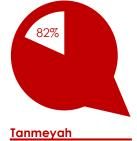


NBFIs Revenues Contribution

NBFIs Revenue breakdown



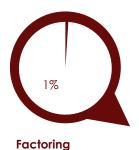












Revenues of **EGP4 mn**, up 93% Y-o-Y

NBFIs Overview



Leasing and Tanmeyah Operational and Financial Overview – 1Q2020



KPIs











KPIs







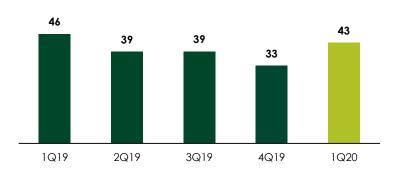






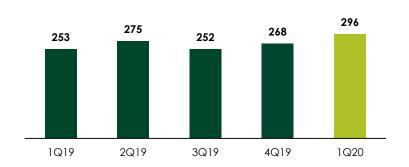
Leasing Revenue

In EGP mn



Micro-Finance Revenue

In EGP mn



NBFIs Overview

≡ EFGHERMES

valU Operational and Financial Overview – 1Q2020



KPIs





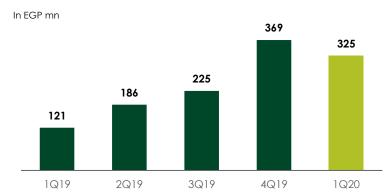




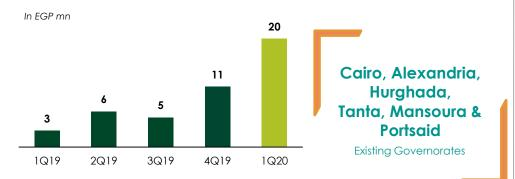


EFGHERMESFACTORING

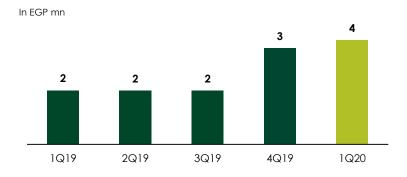
Factoring Portfolio



valU Revenue



Factoring Revenue



Disclaimer

This confidential document is provided for informational purposes only. It does not constitute an offer to sell or a solicitation of an offer to buy any securities or interests described within it ("Investments") in any jurisdiction. Investors should make decisions to acquire Investments solely on the basis of the information contained in the offering document published in connection with the offer of Investments. The information contained in this document is proprietary and confidential to EFG Hermes SAE Holding and/or its affiliates (together and separately, "EFG Hermes"). You must only use such information for the purposes of discussions with EFG Hermes and you must hold such information in strict confidence and not reproduce it or disclose it to any person, except as may be required by law.

You must not place any reliance for any purpose whatsoever on the information contained in this document. No representation or warranty, express or implied, is given by or on behalf of EFG Hermes or any other person as to the accuracy or completeness of the information or opinions contained in this document and no liability whatsoever is accepted by EFG Hermes or any other person for any loss howsoever arising, directly or indirectly, from any use of such information or opinions or otherwise arising in connection therewith.

The information contained in this document has been obtained from sources prepared by other parties and it may not have been independently verified.

The supply of this document does not imply that the information within is correct at any time subsequent to the date of this document.

This document may contain forward-looking statements which, by their nature, involve a number of risks, uncertainties and assumptions that could cause actual results or events to differ materially from those expressed or implied by these statements. These risks, uncertainties and assumptions could adversely affect the outcome and financial effects of the plans and events described within this document. In particular, actual results may be adversely affected by future developments affecting inflation, interest rates, taxation, social instability or other economic, political or diplomatic or other matters. Forward-looking statements contained in this document that reference past trends or activities should not be taken as a representation that such trends or activities will continue.

EFG Hermes Holding SAE has its address at Building No. B129, Phase 3, Smart Village, Km 28 Cairo Alexandria Desert Road, 6 October, Egypt and has an issued capital of EGP 3,843,091,115