EFG Hermes Holding





Group Performance Highlights

- EFG Hermes kicks-off the year with strong set of results, with Group revenues rising 42% Y-o-Y to EGP1.3 billion in 1Q19, underpinned by strong performance from core operations, with the Investment Bank and the NBFIs growing their fees and commissions revenues;
- = Fees and commissions, which represented 78% of the Group revenues in 1Q19, rose 58% Y-o-Y to surpass the one billion mark, coming at EGP1.0 billion, underpinned by Private Equity's and Tanmeyah's robust revenue growth;
- The NBFIs platform continues to ramp-up, with revenues climbing 65% Y-o-Y to EGP375 million in 1Q19, mainly on the back of Tanmeyah's outstanding performance, with its revenues roughly doubling, up 95% Y-o-Y to EGP253 million in 1Q19. Sell-side revenues inched up 2% Y-o-Y to EGP322 million in 1Q19, dented by lower Investment Banking revenue and despite higher Brokerage revenues. The buy-side revenues shot up 199% Y-o-Y to EGP348 million in 1Q19, on the outperformance of the Private Equity business, with its revenues more than 10 folds higher reaching EGP265 million, as 1Q19 saw the exit from Vortex I&II and the booking of strong performance fees.
- E Capital markets & treasury operations revenue contribution to the Group's total revenues came at 22% in 1Q19, with its revenues increasing 5% Y-o-Y to EGP300 million, driven largely by the capital gain realized from the wind portfolio exit and treasury operations;
- ≡ Group operating expenses rose 45% Y-o-Y to EGP878 million in 1Q19, on higher NBFIs employee expenses (salaries and monthly bonuses), higher bonus provisions for the Group and higher other operating expenses largely related to the NBFIs growth. However, employee expenses to operating revenues came at 45% in 1Q19; well below the 50% mark;
- ≡ With the Group's revenue growth surpassing the increase in expenses, the Group reported a net operating profit of EGP466 million, up 37% Y-o-Y in 1Q19 and a net operating profit margin of 35%. This filtered into a net profit after tax and minority interest of EGP374 million, up 50% Y-o-Y in 1Q19.

EFGHERMES UNITED THE PROPERTY OF THE PROPERTY

Share Information

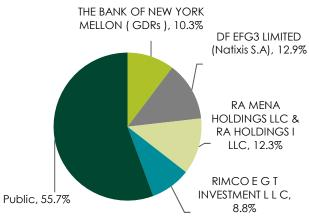
Stock Performance 1Q19



Stock Price Performance



Shareholders structure



^{*}Shareholders structure as of 31st March, 2019

Analyst Recommendations Analysis

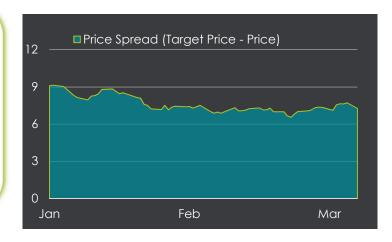
Institution	Recommendation	Target Price	Date
HSBC	Buy	25.00	Nov-18
НС	Overweight	23.60	Feb-19
CI Capital	Overweight	26.10	Mar-19
Arqaam	Buy	22.60	Mar-19

Consensus Recommendation

Buy	4	100%		
Hold	0	0%		
Sell	0	0%		
Average Target Price	E	GP 24.33		
Spread*	EC	SP 7.26		
Potential Upside 43%				

^{*} Based on 31st March, 2019 closing price

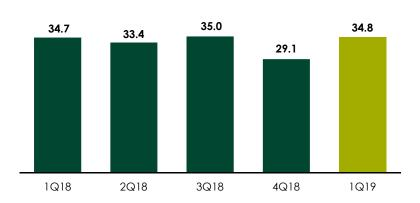
Price Spread



Balance Sheet

Total Assets, up 0.4% Y-o-Y

In EGP bn



Total Equity/Market capitalization



* Equity Attributable to Shareholders

EFGHERMES

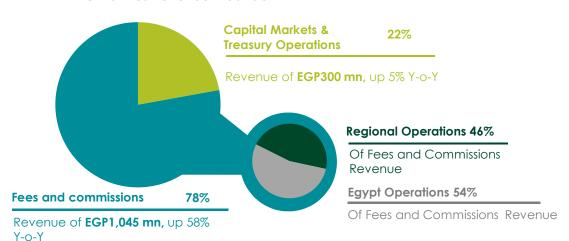
EFG Hermes Balance Sheet as at 31st of March 2019

Assets - Liabilities	In EGP million
Cash and Cash Equivalents	10,210
Microfinance Receivables "Tanmeyah"	1,446
Merchant Banking Loans	431
Asset Management Seed Capital	1,555
Private Equity Seed Capital	535
Fixed Assets and Investment Property	449
Clients Investments at FVTPL (Structured Products)	2,843
Payables to Clients at FVTPL (Structured Products)	(2,843)
(Receivables - Payables)	(990)
(Other Assets - Other Liabilities)	(1,884)
Goodwill and Other Intangible Assets	1,008
Trading and AFS Investments	500
Crédit Libanais	1,179
SODIC	135
Leased Assets (net)	2,665
Short & Long term Loans	(2,836)
Minority	(433)
otal	13,969

I. First Quarter Results Review – 1Q2019

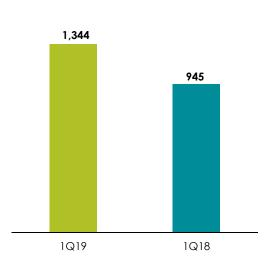
Group Financial Highlights – 1Q2019

EFG Hermes Revenue Breakdown

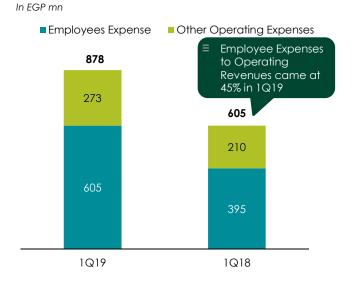


EFG Hermes Operating Revenue, UD 42% Y-O-Y

In EGP mn

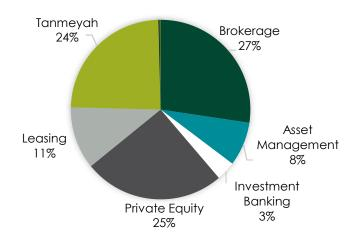


EFG Hermes Operating Expenses, Up 45% Y-0-Y



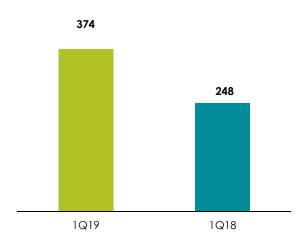
EFGHERMES

Fees and Commissions Revenue Breakdown



EFG Hermes Net Profit After Tax and Minority Interest, $up\ 51\%\ Y\hbox{-}o\hbox{-}Y$

In EGP mn

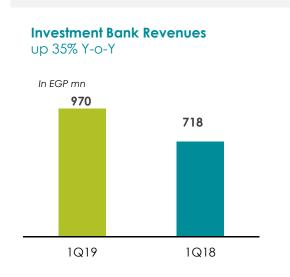


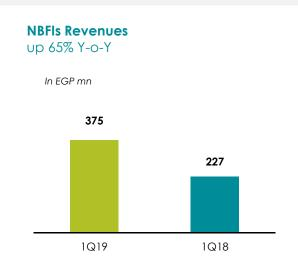


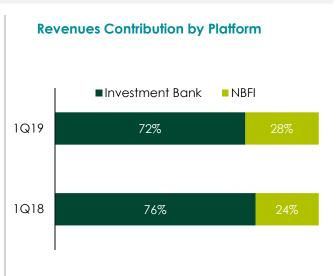
INVESTOR RELATIONS

Platforms Financial Highlights – 1Q2019

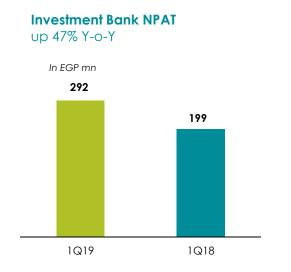
EFG Hermes Revenue Breakdown by Platform

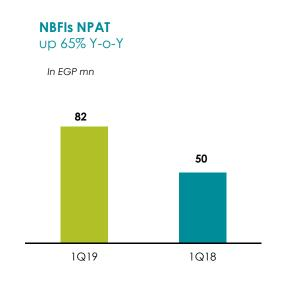


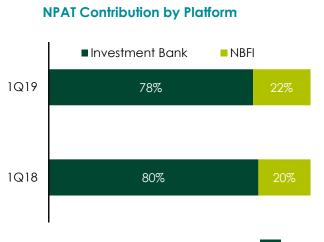




EFG Hermes NPAT Breakdown by Platform









INVESTOR RELATIONS

Investment Bank Highlights – 1Q2019

EFG Hermes Revenue Breakdown by Platform

Sell-Side Revenues, up 2% Y-o-Y

In EGP mn ■ Brokerage ■ Investment Banking

Buy-Side Revenues, up 199% Y-o-Y

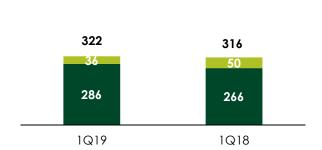
In EGP mn

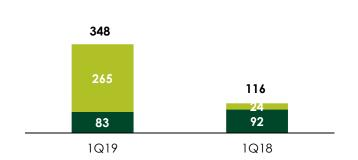
■ Asset Management ■ Private Equity

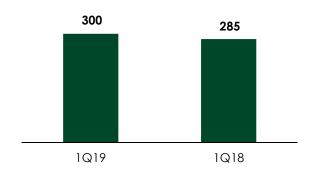
Capital Markets Revenues,

up 5% Y-o-Y

In EGP mn

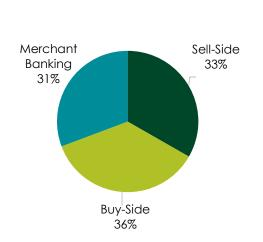






Revenues Contribution by Platform

Investment Bank Revenue breakdown











Private Equity



Revenues of EGP36 mn, down 27% Y-o-Y

Asset Management

Revenues of EGP265 mn, up 996% Y-o-Y

Capital Markets& Treasury Operations

Revenues of EGP300 mn, up 5% Y-o-Y

EFGHERMES

INVESTOR RELATIONS

Brokerage Overview - 1Q2019

Direct Presence



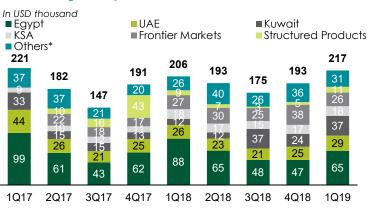
Indirect Presence



Structured Products

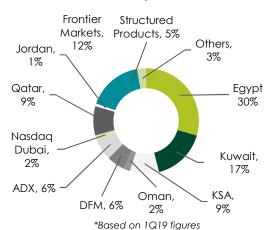
Total Executions \$262 mn

Average Daily Commissions

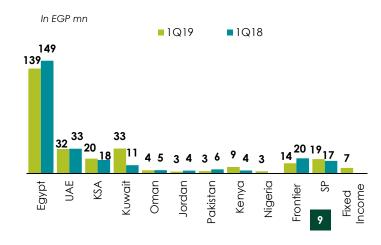


*Others including; Qatar, Oman, Lebanon, Jordan, UK and (GDRs)

Fees Contribution by Market/Product



Brokerage Revenue by Country (Operations)



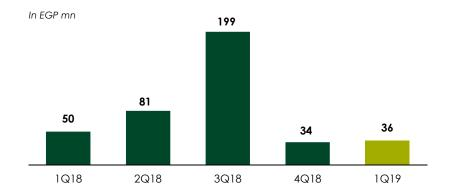
IB and PF Overview - 102019

Investment Banking



- ≡ In 1Q19, EFG Hermes' Investment Banking team successfully concluded 3 transactions, spanning equity, M&A and debt, amounting to USD146 million
 - ≡ Kicking off the government's privatization program the team acted as sole book runner on the accelerated equity offering of a 4.5% stake in Eastern Company worth USD98 million.
 - ≡ The team also acted as sell-side advisor to the Group in the USD39 million divestment of its white cement plant in El Minya to Emaar Industries.
 - The team arranged a USD8.7 million debt facility to a regional financial investor.

Investment Banking Revenue

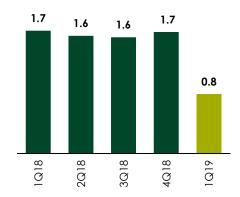




Private Equity

Private Equity AUMs Evolution

In USD bn



- **≡** The divestment process of Vortex I and Vortex II (Vortex Wind), reached financial close at the end of March 2019.
- **■** Vortex platform continues to manage Vortex Solar, a 100% shareholder of 365MW solar PV farm in the UK. Vortex Solar's EBITDA reached c.GBP5.2 million in 1Q19, overachieving its budget.
- ≡ EFG Hermes is currently in active discussions with multiple investors to complete the 2nd closing of the Egypt Education Fund. The 1st Closing was reached in December 2018 with commitments amounting to USD109 million and the 2nd closing is expected to take place in 2Q19.

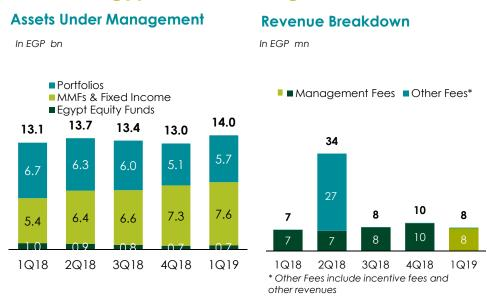
Private Equity Revenue

In FGP mn

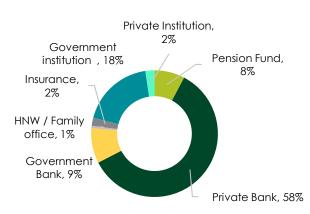


Asset Management Overview - 1Q2019


Egypt Asset Management



AuMs Breakdown by Investor Type



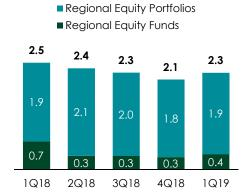
AuMs Breakdown by Region

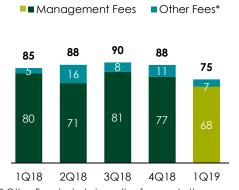


EFGHERMES

Regional Asset Management "FIM"

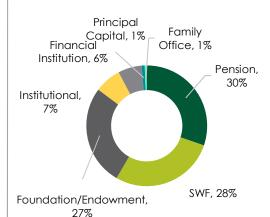




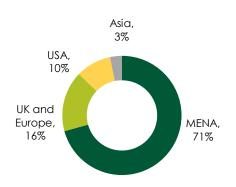


* Other Fees include incentive fees and other revenues

AuMs Breakdown by Investor Type



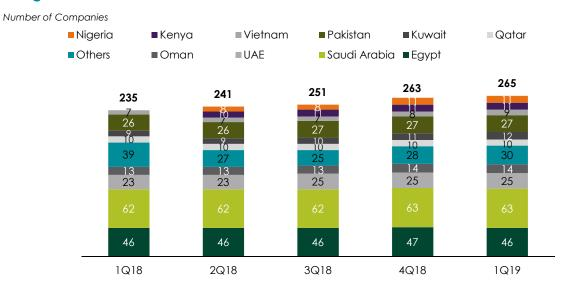
AuMs Breakdown by Region



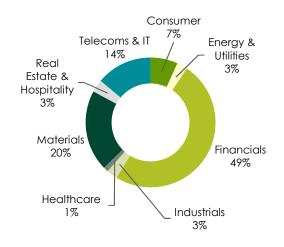


Research Overview - 1Q2019

Research Coverage Universe



Research coverage by Sector



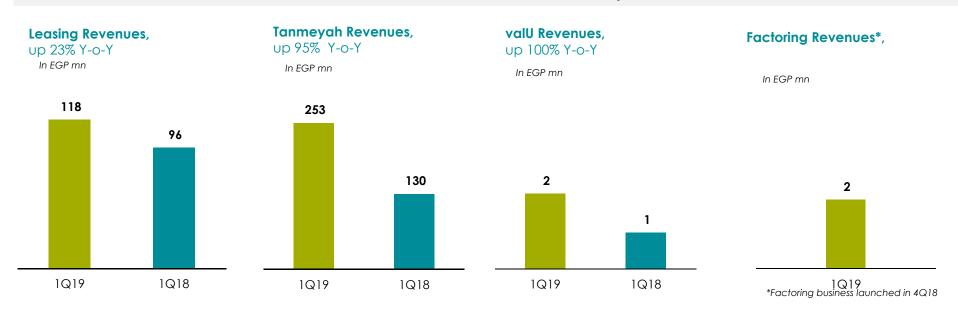
- The Dubai One-on-One conference was a success and the team received positive feed back
- The team initiated on five stocks NCB, the Saudi heavyweight bank, Ibnsina Pharma, an Egyptian pharma company, Jazeera Airways, Kuwait's fast-growing airline, FPT, an IT education / outsourcing business in Vietnam, and finally Umeme, a Ugandan power distributor.
- On the macro side we added Pakistan to our coverage.
- ≡ In terms of Mifid, we are in the process / have signed four new clients

NBFIs Overview

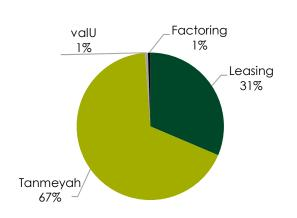




EFG Hermes Revenue Breakdown by Platform



NBFIs Revenues Contribution















Revenues of EGP2 mn

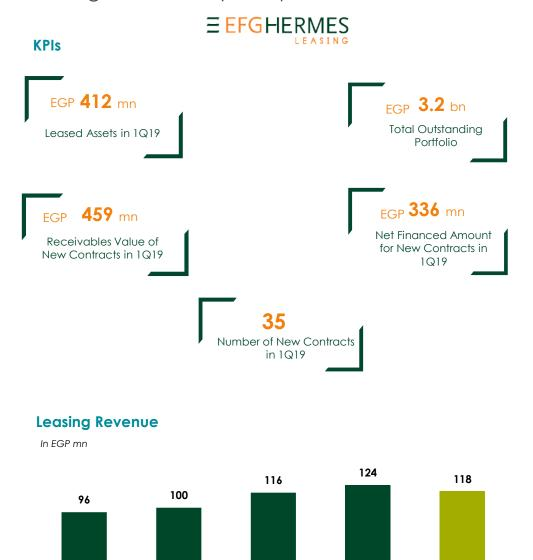
NBFIs Overview

1Q18

2Q18



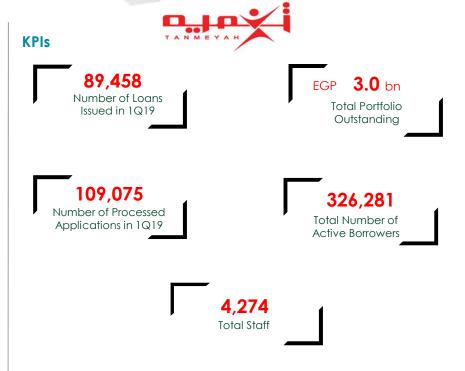
Leasing and Tanmeyah Operational and Financial Overview – 1Q2019



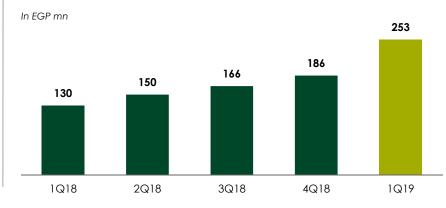
3Q18

4Q18

1Q19



Micro-Finance Revenue



NBFIs Overview



valU Operational and Financial Overview – 1Q2019



KPIs

19,149 Number of Downloads in 1Q19

EGP **67.4** mn Limits Activated Value in 1Q19

Total Outstanding Portfolio

6,350 Number of Transactions in 1Q19

6,849 Number of valU App Customers in 1Q19

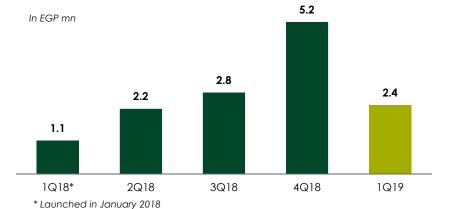
253 Number of Merchants **Greater Cairo**, Alex & Hurghada

EGP **174.4** mn

Existing Governorates

60 Number of UBER Cars delivered in 1Q19

valU Revenue



Disclaimer

This confidential document is provided for informational purposes only. It does not constitute an offer to sell or a solicitation of an offer to buy any securities or interests described within it ("Investments") in any jurisdiction. Investors should make decisions to acquire Investments solely on the basis of the information contained in the offering document published in connection with the offer of Investments. The information contained in this document is proprietary and confidential to EFG Hermes SAE Holding and/or its affiliates (together and separately, "EFG Hermes"). You must only use such information for the purposes of discussions with EFG Hermes and you must hold such information in strict confidence and not reproduce it or disclose it to any person, except as may be required by law.

You must not place any reliance for any purpose whatsoever on the information contained in this document. No representation or warranty, express or implied, is given by or on behalf of EFG Hermes or any other person as to the accuracy or completeness of the information or opinions contained in this document and no liability whatsoever is accepted by EFG Hermes or any other person for any loss howsoever arising, directly or indirectly, from any use of such information or opinions or otherwise arising in connection therewith.

The information contained in this document has been obtained from sources prepared by other parties and it may not have been independently verified.

The supply of this document does not imply that the information within is correct at any time subsequent to the date of this document.

This document may contain forward-looking statements which, by their nature, involve a number of risks, uncertainties and assumptions that could cause actual results or events to differ materially from those expressed or implied by these statements. These risks, uncertainties and assumptions could adversely affect the outcome and financial effects of the plans and events described within this document. In particular, actual results may be adversely affected by future developments affecting inflation, interest rates, taxation, social instability or other economic, political or diplomatic or other matters. Forward-looking statements contained in this document that reference past trends or activities should not be taken as a representation that such trends or activities will continue.

EFG Hermes Holding SAE has its address at Building No. B129, Phase 3, Smart Village, Km 28 Cairo Alexandria Desert Road, 6 October, Egypt and has an issued capital of EGP 3,843,091,115